## **RESIDENTIAL AIR** CONDITIONING APPLICATION CHECKLIST

Civic Center • 18125 Bloomfield Avenue P.O. Box 3130 • Cerritos, California 90703-3130 Phone: (562) 916-1201 • Fax: (562) 916-1371 www.cerritosgis.com • www.cerritos.us

### RESIDENTIAL AIR CONDITIONING APPLICATION

Submittal requirements for Residential Air Conditioning Application are listed below. Please include the following items:

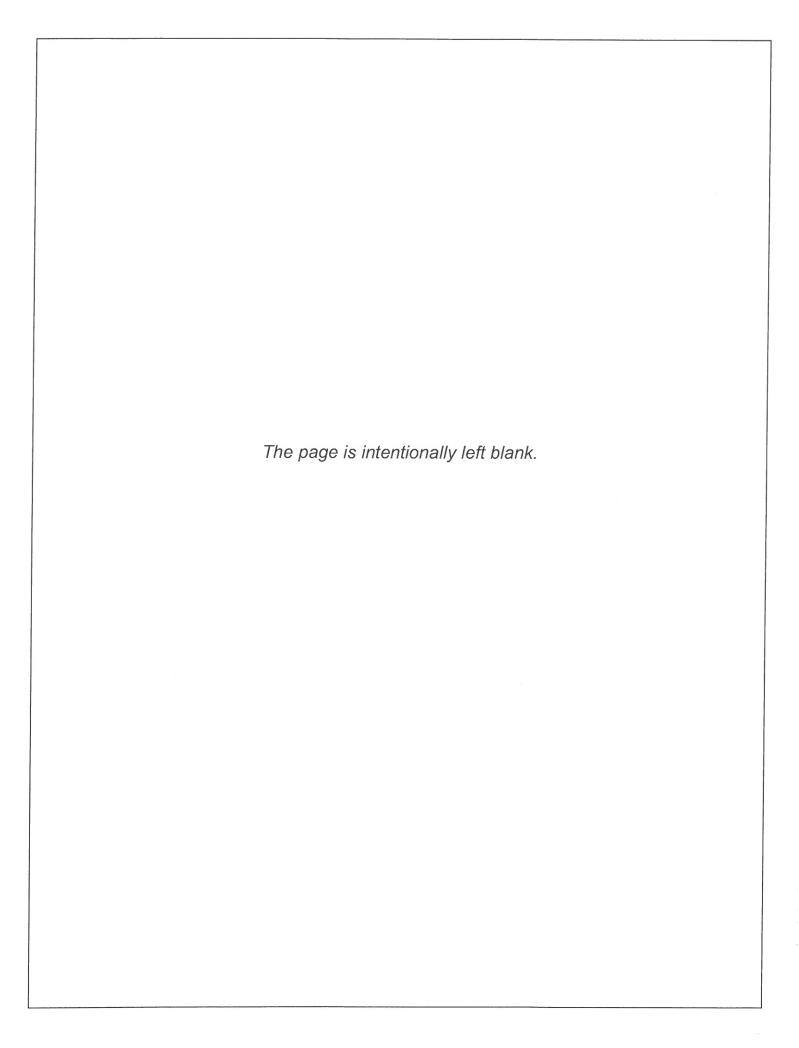
1) PLANNING APPLICATION: Residential Air Conditioning Application  Complete all sections (incomplete applications will delay processing time)
<ul> <li>Include all required plans/drawings/calculations listed in the application</li> <li>Homeowner's signature required</li> </ul>
☐ If property is located in a homeowners association, complete HOA Approval Form at http://www.cerritos.us/RESIDENTS/_pdfs/hoa_approval_form.pdf
If you have any questions, please call the Planning Division at (562) 916-1201.
2) BUILDING PERMIT APPLICATION
<ul><li>Complete all sections (incomplete applications will delay processing time)</li><li>Complete Declaration Form</li></ul>
If owner-builder, complete columns 1 and 3
☐ If contractor, complete columns 2 and 3
If you have any questions, please call the Building & Safety Division at (562) 916-1209.
Submit forms together, with all required plans/drawings, at
https://cerritosca.seamlessdocs.com/f/Application_Plan_Submittal_Form
For more detailed information regarding the process for online submittal, please read the Planning/Building Interim Electronic Submittal Procedure at
http://www.cerritos.us/BUSINESSES/_pdfs/interim_electronic_submittal_procedure.pdf
3) BUSINESS LICENSE REQUIREMENT
5) DOCTITED LICENSE REQUIREMENT

If you are a contractor, you <u>must</u> have a valid City of Cerritos business license. Please call the Business License Division at (562) 916-1236 to confirm active status or apply at http://www.cerritos.us/BUSINESSES/business\_licenses.php

For more detailed information regarding the process for online submittal, please read the Business License Interim Electronic Submittal Procedure at

http://www.cerritos.us/BUSINESSES/\_pdfs/interim\_business\_license\_procedure.pdf

Last Updated: December 2020



City of Cerritos Department of Community Development Civic Center • 18125 Bloomfield Avenue P.O. Box 3130 • Cerritos, California 90703-3130 Phone: (562) 916-1201 • Fax: (562) 916-1371 www.cerritosgis.com • www.cerritos.us

### RESIDENTIAL AIR CONDITIONING APPLICATION

Air conditioning units are governed by Section 22.22.700(22)(a), "Air Conditioning and Filtration Systems," of the Cerritos Municipal Code, which is incorporated to this application by reference, and which is available on the City of Cerritos website at www.cerritos.us under GOVERNMENT » City Regulations » Cerritos Municipal Code » Title 22 » Chapter 22.22. Implementation standards for air conditioning units are set forth in this application.

1.0 HOMEOWNER INFOR	MATION							
1.1 Name(s):		1.2 Phone nu	umber:					
1.3 Property address:								
1.4 Is this property in a homeowners association (HOA)? Check one:								
□ No □ Yes:	I have attached a completed HOA Approval Form, which is available on the City of Cerritos website at www.cerritos.us under RESIDENTS » Permits / Applications for Home Improvements » Planning Applications and Information. This application complies with screening and siting requirements							
2.0 AIR CONDITIONING	SYSTEM INFORMATIO	N						
2.1 Name of contractor/ entity performing work:		2.2 Stat	te license #:					
2.3 City business license #:	2.4	Contact name:						
2.5 Complete the air conditi	ioning system details rec	quested below.						
Manufacturer:	Unit name:		Model number:					
ARI sound rating: * [bels (B) or decibels (dB)]	SEER rating: *	Proposed setb	ack from closest property line:					
* Show documentation to Planning staff to verify the ARI sound rating and SEER rating. This information may be found on the following documents:  • Manufacturer cut sheet  • AHRI Certificate of Product Ratings  • California Energy Commission Certificate of Compliance  If a Green Cerritos fee waiver is requested, a hard copy of said documentation must be submitted for City records.								
Property address:	as item 1.3 on page 1)	FOR OFFI						

### 3.0 SETBACK VERIFICATION

- 3.1: Along One (1) Wall. This section applies to air conditioning units placed along one (1) wall of the residence. If the unit is placed within the right angle of two (2) walls of the residence, skip to Section 3.2 below. Instructions:
- On the table below, circle the Perimeter Wall Height for the wall closest to the air conditioning unit.
- Circle the AC Unit Sound Level (dB) for the subject unit.
- Circle the intersection of the column and row for the two items circled above. This is the Minimum Setback for the proposed air conditioning unit.
- The proposed setback listed in Section 2.5 on page 1 must be greater than the Minimum Setback.

Table 3.1: Minimum Setback for AC Unit, ELF=1\*\*

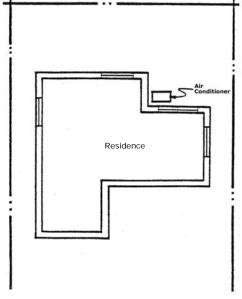
			Perimeter Wall Height							
		5'-0"	5'-6"	6'-0"	6'-6"	7'-0"	7'-6"	8'-0"		
	66	1'-0"	1'-0"	1'-0"	0'-6"	0'-6"	0'-6"	0'-6"		
	67	1'-0"	1'-0"	1'-0"	1'-0"	1'-0"	1'-0"	0'-6"		
<b>≅</b>	68	1'-6"	1'-6"	1'-0"	1'-0"	1'-0"	1'-0"	1'-0"		
(dB)	69	1'-6"	1'-6"	1'-6"	1'-6"	1'-0"	1'-0"	1'-0"		
	70	2'-0"	2'-0"	1'-6"	1'-6"	1'-6"	1'-6"	1'-6"		
Sound Level	71	2'-0"	2'-0"	2'-0"	2'-0"	1'-6"	1'-6"	1'-6"		
٦ ۲	72	2'-6"	2'-6"	2'-0"	2'-0"	2'-0"	2'-0"	2'-0"		
Ĕ	73	3'-0"	3'-0"	2'-6"	2'-6"	2'-6"	2'-6"	2'-0"		
ŏ	74	3'-0"	3'-0"	3'-0"	3'-0"	2'-6"	2'-6"	2'-6"		
: C	75	3'-6"	3'-6"	3'-6"	3'-0"	3'-0"	3'-0"	3'-0"		
Unit	76	4'-0"	4'-0"	4'-0"	3'-6" 3'-6'		3'-6"	3'-6"		
AC I	77	4'-6"	4'-6"	4'-6"	4'-0"	4'-0"	4'-0"	4'-0"		
⋖	78	5'-0"	5'-0"	5'-0"	4'-6"	4'-6"	4'-6"	4'-6"		
	79	6'-0"	5'-6"	5'-6"	5'-6"	5'-0"	5'-0"	5'-0"		
	80	6'-6"	6'-6"	6'-0"	6'-0"	6'-0"	5'-5"	5'-5"		

Residence

- 3.2: At Intersection of Two (2) Walls. This section applies to air conditioning units placed within the right angle of two (2) walls of the residence. If the unit is placed along one (1) wall of the residence, return to Section 3.1 above. Instructions:
- On the table below, circle the Perimeter Wall Height for the wall closest to the air conditioning unit.
- Circle the AC Unit Sound Level (dB) for the subject unit.
- **Circle** the intersection of the column and row for the two items circ Setback for the proposed air conditioning unit.
- The proposed setback listed in Section 2.5 on page 1 must be great

Table 3.2: Minimum Setback for AC Unit, ELF=2\*\*

			Perimeter Wall Height							
		5'-0"   5'-6"   6'-0"   6'-6"   7'-0"   7'-6"   8'-0'								
	66	1'-6"	1'-6"	1'-6"	1'-6"	1'-0"	1'-0"	1'-0"		
	67	2'-0"	1'-6"	1'-6"	1'-6"	1'-6"	1'-6"	1'-6"		
€	68	2'-0"	2'-0"	2'-0"	2'-0"	1'-6"	1'-6"	1'-6"		
(dB)	69	2'-6"	2'-6"	2'-0"	2'-6"	2'-0"	2'-0"	2'-0"		
	70	3'-0"	2'-6"	2'-6"	2'-6"	2'-6"	2'-6"	2'-0"		
Level	71	3'-0"	3'-0"	3'-0"	3'-0"	2'-6"	2'-6"	2'-6"		
불	72	3'-6"	3'-6"	3'-6"	3'-0"	3'-0"	3'-0"	3'-0"		
<u> </u>	73	4'-0"	4'-0"	4'-0"	3'-6"	3'-6"	3'-6"	3'-6"		
Sound	74	5'-0"	4'-6"	4'-6"	4'-6" 4'-0" 4		4'-0"	4'-0"		
±:	75	5'-6"	5'-0"	5'-0"	4'-6"	4'-6"	4'-6"	4'-6"		
Unit	76	6'-0"	5'-6"	5'-6"	5'-6"	5'-0"	5'-0"	5'-0"		
AC	77	6'-6"	6'-6"	6'-0"	6'-0"	6'-0"	5'-6"	5'-6"		
⋖	78	7'-0"	7'-0"	7'-0"	6'-6"	6'-6"	6'-6"	6'-0"		
	79	8'-0"	8'-0"	7'-6"	7'-6"	7'-6"	7'-0"	7'-0"		
	80	9'-0"	8'-6"	8'-6"	8'-6"	8'-0"	8'-0"	8'-0"		



\*\* ELF = Equipment Location Factor

**Property** 

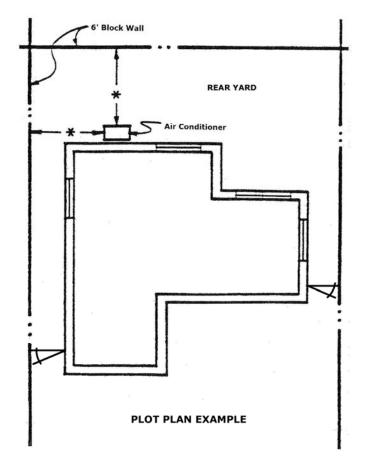
address: (same as item 1.3 on page 1)

FOR OFFICE **USE ONLY** A/P# (Project Reference Number) 

### 4.0 APPROVAL REQUIREMENTS

Check the boxes below to acknowledge the submittal, with this completed application, of **two (2) copies** of a plot plan as specified below (including all listed details).

- 4.1 The plot plan of the lot shall show the location of the air conditioner condenser unit and its setbacks (\*) from side and rear property lines (see example at right).
- 4.2 The height and type of wall or fence around the lot shall be noted on the plot plan. Show solid gates on the plan.
- 4.3 Air conditioner units shall be mounted on a structurally approved mounting pad.
- 4.4 Portable window and wall-mounted air conditioner units may be permitted provided they are completely screened from the public right of way.
- 4.5 Air conditioners shall be placed in a location on the property where the least noise is heard by adjacent neighboring residents.



NOTE: This is an illustrative plan. The submitted plan must reflect the actual layout of the subject residence.

Property	
address:	

USE ONLY

**FOR OFFICE** 

A/P#

(Project Reference Number)

### **5.0 ACKNOWLEDGEMENT**

By signing below, I acknowledge an understanding of the following declarations:

- 5.1 <u>Construction</u>. Hours and days of construction are limited to the following:
  - Monday to Friday: 7am to 6pm
  - Saturday: 10am to 5pm
  - Sunday/City-Observed Holiday: No Work
- 5.2 Permit and Plan Adherence.
  - 5.2a: No work of any type shall take place unless all required permits are issued.
  - 5.2b: Approval of the submitted plans is subject to the applicant having submitted accurate dimensions and complete information. If, during construction, it is found that the approved plans did not have accurate dimensions and/or information, the City of Cerritos may require the work to cease until revised, accurate plans are submitted to the Department of Community Development for review in accordance with the requirements set forth herein.
  - 5.2c: All improvements shall be constructed in accordance with the approved plans. If, during construction, modifications or deviations from the approved plans are deemed necessary, any and all such modifications shall be submitted in the form of revised plans to the Department of Community Development for review in accordance with the requirements set forth herein. No modification or deviation shall proceed without prior written approval by the Department of Community Development. If these requirements are violated, the City of Cerritos may require the work to be completely removed and reconstructed in accordance with the approved plans.
- 5.3 <u>Penalties for Violation</u>. A violation of the statements and requirements of the Municipal Code may constitute an infraction punishable pursuant to Section 1.08.020 of the Cerritos Municipal Code.

I acknowledge and understand declarations 5.1 through 5.3 above.

5.4 Homeowner's signature:	Date:
5.5 Contractor's signature:	Date:
5.6 Property address:	
(same as item 1.3 on p	page 1)
FOR OFFICE USE ONLY	
Planner check  Application is complete and signed by both homeowner and contractor Review aerial photo to check proposal against existing conditions Project complies with CMC requirements Computer permit entry: Check cases for existing notes and expired permits requiring resolution Check that a permit is not already entered for this application and property Computer codes: TRADE » A/C Property owner information is current (GIS); if not, request a copy of the grant deed to confirm ownership as a condition of permit issuance Enter permit data	Staff Signature  Date  Issuance of the permit shall not be construed as final approval of this
Project Ref. Number: A/P#  Sign and date approval area  Stamp approve plot plan with any conditions noted  Refer to Building and Safety Division for permit	installation. No final shall be issued unless all conditions of approval above have been completed.

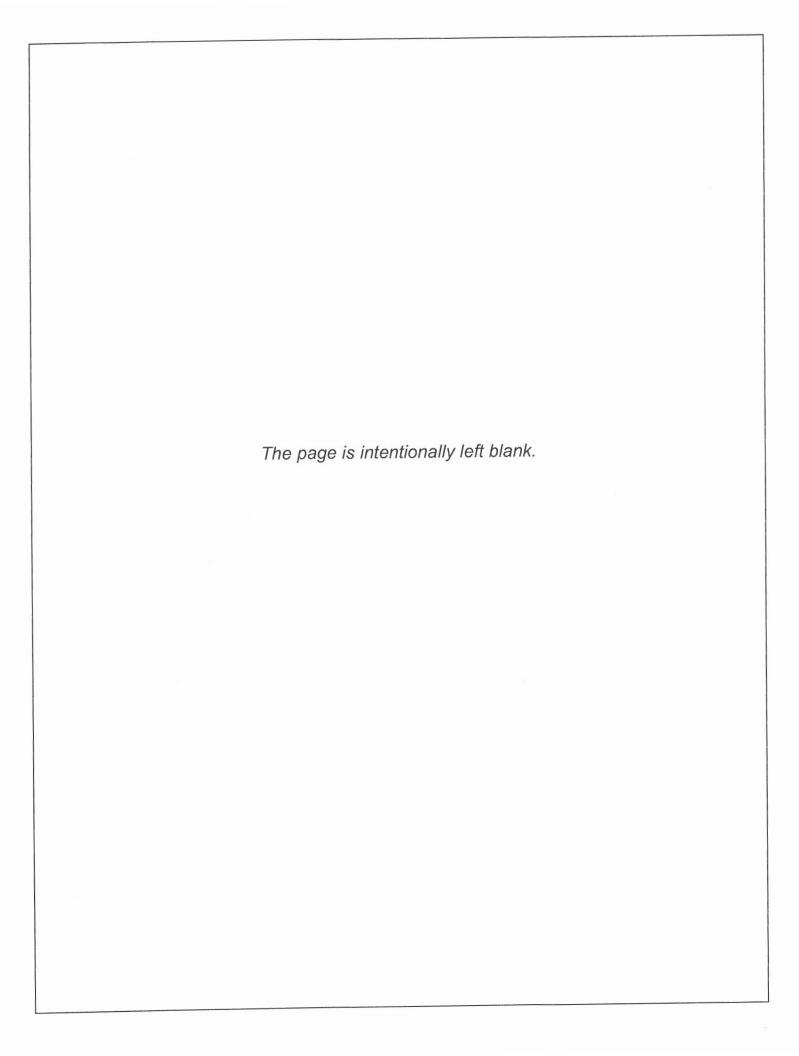


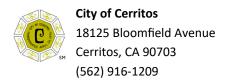
City of Cerritos Department of Community Development Civic Center • 18125 Bloomfield Avenue P.O. Box 3130 • Cerritos, California 90703-3130 Phone: (562) 916-1201 • Fax: (562) 916-1371 www.cerritosgis.com • www.cerritos.us

# GREEN CERRITOS RESIDENTIAL BUILDING PERMIT FEE WAIVER APPLICATION

Building permit fee waivers associated with the installation of green building activities mentioned below may be provided for existing residential homes, up to a maximum of \$1,000.00. Remaining building permit and plan check fees after the Green Cerritos Fee Waiver has been applied are the responsibility of the applicant.

Contact Information	
Name of Homeowner:	
Address of Job Site:	
Phone Number:	
Name of Contractor (if applicable):	
Address of Contractor:	
Phone Number:	State License Number:
Green Building Information	
Type of green building activity (check all that ap	oply):
☐ Installation of an ENERGY STAR air condition ☐ Split System (Must have a SEER rating	$g \ge 16$ to be eligible)
☐ Package System (Must have a SEER ra	• ,
☐ Installation of an ENERGY STAR water heate	r heater with an Energy Factor (EF) ≥ 0.87
_	ater heater with an Energy Factor (EF) ≥ 0.64
☐ Installation of an electric vehicle charging sta	· , , , , , , , , , , , , , , , , , , ,
Other (please explain):	
*Please note that window for Green Cerritos fee wa	v upgrades or improvements do not qualify iver incentives.
Upon the submittal of this application, staff may product manufacturer details or specifications to	
Homeowner's Signature	Date
Contractor's Signature	Date
(Office use	e only)
Community Development Approval	
Approved by:  (Director, Division Manager, Senior Planner, Manager)	Date:
Amount to be waived:	AP #





# Department of Community Development

**Building and Safety Division** 

/rff:
(For office use only)
Building Permit #:
Trade Permit #:
Parent Permit#:

## **Building/Plumbing/Electrical/Mechanical Permit Application**

Applicant's Name:			<del> </del>		
Company Name (if applicable):					
Tel. No:	Email:			Date	:
Job Site Address:					_Suite:
Work Description:					
Is this an owner-builder project?					
<ul> <li>Yes, this is an owner-builder project.</li> <li>1 and 3 of attached Declaration Form         Is the job site address your primary results and the project of the proj</li></ul>	n. residence? ☐ Yes ☐ nsed contractor.)	No (If no, an ow	ner-builder proj	ect is not permi	
Project Valuation:		APN#:			
Project Size (sq.ft.):	Buildings on	Lot:	# of Storie	s	
Construction Types:		Occupa	ncy Groups:		
Type of Permit(s) Requested:	☐ Building	☐ Plumb	ing 🗆 E	lectrical	☐ Mechanical
☐ Owner/Business Name:					
Street Address:					
City:	S1	tate:		Zip Code:	
Telephone Number:	E	mail:			
☐ Contractor Name:		Company:			
Street Address:					
City:	S1	ate:		Zip Code:	
Telephone Number:	E	mail:			
License No:	Class:		Expiration	Date:	
City Business License No:			Expiration	Date:	
(Please fill o	ut attached License	ed Contractor'	s Declaration	Form)	
☐ Architect/Engineer Name:		Company	:		
Street Address:					
City:	S1	ate:		Zip Code:	
Telephone Number:					
License No:					

# **Building/Plumbing/Electrical/Mechanical Permit Application (continued)**

<u>PLUMBING</u>									
Code	Items	Units	Code	Items	Units				
03	Backwater Valves	Valve(s)	45	Water closet/urinal/bidet	Fixture(s)				
05	Backflow prevention device/sprinkler	Device(s)	47	Water heater	W.H.(s)				
07	Bathtubs/showers	Fixture(s)	49	Water treating equipment (filter, softener)	System(s)				
11	Clothes washer (tray/standpipe)	Fixture(s)	51	Low pressure gas sys. (5 outlets or less)	System(s)				
13	Dishwashers	Fixture(s)	52	Fee for additional outlets >5	Outlet(s)				
15	Drinking fountain	Fixture(s)	53	Medium/high pressure gas system	System(s)				
17	Floor drains	Fixture(s)	54	Additional fee for each outlet	Outlet(s)				
19	Floor sinks	Fixture(s)	55	Gas meter (private)	Meter(s)				
21	Hose bibbs	Fixture(s)	56	Gas regulator	Reg(s)				
23	Interceptor (clarifier)	System(s)	60	Drainage/vent piping repair or alter	System(s)				
25	Lavatories/sinks	Fixture(s)	62	Greywater system	System(s)				
26	Miscellaneous fixture	Fixture(s)	63	Water piping replacement branch/fixture	Fixture(s)				
27	Pressure regulator—prv/water	Device(s)	64	Other water piping < 1 1/2 inches	Line(s)				
29	Roof drains	Fixture(s)	65	Other water piping 2-3 inches	Line(s)				
35	Solar water heating system	System(s)	66	Other water piping > 3 inches	Line(s)				
39	Swimming pool trap and receptor	System(s)							
41	Trap primer	System(s)							

<u>MECHANICAL</u>								
Code	Items	Items	Units					
02	Refrig compressor < 100 kbtu	Comp(s)	31	Air inlets/outlets (area)	Sq. Ft.			
03	Refrig compressor 101—500 kbtu	Comp(s)	32	Appliance vent (other)	Unit(s)			
04	Refrig compressor > 500 kbtu	Comp(s)	35	Air handling unit < 2000 cfm	Ahu(s)			
08	Furnace/heater <100 kbtu	Unit(s)	36	Air handling unit 2000—10000 cfm	Ahu(s)			
09	Furnace/heater 101-500 kbtu	Unit(s)	37	Air handling unit > 10000 cfm	Ahu(s)			
10	Furnace/heater > 500 kbtu	Unit(s)	40	Evaporative coolers	Unit(s)			
17	Boiler < 100 kbtu	Boiler(s)	41	Ventilation fan (single register)	Fan(s)			
18	Boiler 101-500 kbtu	Boiler(s)	42	Ventilation system (other)	System(s)			
19	Boiler > 500 kbtu	Boiler(s)	43	Commercial kitchen exhaust hoods	Hood(s)			
20	Fireplace/gas log < 100 kbtu	Appl(s)	44	Spray booth	Booth(s)			
21	Fireplace/gas log 101-500 kbtu	Appl(s)	45	Product conveying duct system	System(s)			
22	Fireplace/gas log > 500 kbtu	Appl(s)	46	Fire dampers	Damper(s)			
30	Air inlets/outlets (each)	Unit(s)	47	Alteration of existing duct system	System(s)			

	<u>ELECTRICAL</u>							
Code	Items	Quantity	Code	Item Quantity		Code	Item	Quantity
B1	Residential new bldgs. Multifamily	Sq. Ft.	Electri	c Signs		Motor	<u>s</u>	
B2	Residential new bldgs. 1 or 2 family	Sq. Ft.	K1	Signs, outline lgt, one ckt	Sign(s)	JX	Motors, <3hp	Mtr(s)
C1	Swimming pools, new	Pool(s)	K2	Additnl, ckt within the same sign	Sign(s)	JY	Motors, 5hp	Mtr(s)
C2	Spas, hot tubs,	Pool(s)	Power	Equipment Over 3hp and Less Than 10hp		JZ	Motors, 10hp	Mtr(s)
C3	Pool alterations, other type pools	Pool(s)	JA	Heat pumps	Appl(s)	JO	Motors, 15hp	Mtr(s)
D1	Carnival electrical rides or genrtrs	Unit(s)	JB	AC units	Appl(s)	J1	Motors, 20hp	Mtr(s)
D2	Carnival mech rides, displays w/lgt	Unit(s)	JD	Battery chargers	Appl(s)	J2	Motors, 25hp	Mtr(s)
D3	Carnival booth lighting	Unit(s)	JE	Electric water heaters	Appl(s)	J3	Motors, 50hp	Mtr(s)
E1	Temporary service, power pole	Pole(s)	JF	Refrigeration cabinets	Appl(s)	J4	Motors, 100hp	Mtr(s)
E2	Temporary dist system for const	Unit(s)	JG	Electric cooking equipment	Appl(s)	Other	Power Equipment	
E3	Temp pole for xmas tree lots	Pole(s)	JH	Electric heaters	Appl(s)	J7	Pwr eq w/rating > 10hp to <50hp	Pwr
F1	Branch circuits, 120v, 15 or 20a	Ckt(s)	JI	Electric generators	Appl(s)	J8	Pwr eq w/rating > 50hp to <100hp	Pwr
F2	Branch circuits, lighting, 208-277v	Ckt(s)	J6	Other equipment > 3hp—<10hp	Appl(s)	J9	Pwr eq w/rating > 100hp	Pwr
G1	Outlets-lighting, recept, switch	Outlet(s)	Specia	l Electrical Items		Service	es, Panels, Control Panels, Mcc's	
G2	Lighting fixtures	Lgt Ftx(s)	P2	PC residential photo voltaic<10kw		LA	100a panels, services, mcc's	Pnl(s)
G3	Pole mounting light fixtures	Pole Fxt(s)	P3	Inverter res photo volt <10kw		LB	200a panels, services, mcc's	Pnl(s)
G4	Theatrical-type lgt fixtures	Lgt Ftx(s)	P4	PC residential photo volt >10kw<50kw		LC	225a panels, services, mcc's	Pnl(s)
Reside	ential Appliances Less Than 3hp		P5	Inverter res photo volt >10kw<50kw		LD	400a panels, services, mcc's	Pnl(s)
HA	Forced air units (FAU)	Appl(s)	V2	<=10kw electric vehicle supply equip	#Units	LE	600a panels, services, mcc's	Pnl(s)
H1	Electrical ovens	Appl(s)	V3	>10kw electric vehicle supple equip	#Units	LF	800a panels, services, mcc's	Pnl(s)
H2	Garbage disposals	Appl(s)	V4	Fast electric vehicle supple equip	#Units	LG	1000a panels, services, mcc's	Pnl(s)
Н3	Dishwashers	Appl(s)	Transf	<u>formers</u>		LH	1200a panels, services, mcc's	Pnl(s)
H4	Range hoods	Appl(s)	JM	Transformers, <3kva	Xfmr(s)	LI	1600a panels, services, mcc's	Pnl(s)
H5	Washing machines	Appl(s)	JN	Transformers, 15kva	Xfmr(s)	IJ	2000a panels, services, mcc's	Pnl(s)
H7	Exhaust fans	Appl(s)	JO	Transformers, 25kva	Xfmr(s)	LL	3000a panels, services, mcc's	Pnl(s)
Н9	Other residential less than 3hp	Appl(s)	JQ	Transformers, 37.5kva	Xfmr(s)	LM	High voltage panels (over 600v)	Pnl(s)
	esidential Appliances Less Than 3hp		JR	Transformers, 45kva	Xfmr(s)	LN	Other panels, 0 to 399 amps	Pnl(s)
1A	Exhaust fans	Appl(s)	JS	Transformers, 50kva	Xfmr(s)	LO	Other panels, 400 to 1000 amps	Pnl(s)
1B	Electric water heaters	Appl(s)	JT	Transformers, 75kva	Xfmr(s)	LP	Other panels, >1000 amps	Pnl(s)
1C	Lighted showcases	Appl(s)	JU	Transformers, 112.5kva	Xfmr(s)	W1	Cable trays, busways (length)	Feet
1D	Electric drinking fountains	Appl(s)	JV	Transformers, 150kva	Xfmr(s)	M1	Misc conduits & conductors	Unit(s)
1E	Vending machines	Appl(s)	JW	Transformers, 225kva	Xfmr(s)	P1	Haz locations >2000 sf total	Haz
1F	Laundry machines	Appl(s)				R1	Report review fee, # of equip	Eq
J5	Other non-res less than 3hp	Appl(s)	1			R2	High voltage report fee, #equip	HV Eq
			1					

### COLUMN 1

### **OWNER-BUILDER DECLARATION**

I hereby affirm under penalty of perjury that I am exempt from the Contractors' State License Law for the reason(s) indicated below by the checkmark(s) I have placed next to the applicable item(s) (Section 7031.5, Business and Professions Code): Any city or county that requires a permit to construct, alter, improve, demolish, or repair any structure, prior to its issuance, also requires the applicant for the permit to file a signed statement that he or she is licensed pursuant to the provisions of the Contractors' State License Law (Chapter 9 (commencing with Section 7000) of Division 3 of the Business and Professions Code) or that he or she is exempt from licensure and the basis for the alleged exemption. Any violation of Section 7031.5 by any applicant for a permit subjects the applicant to a civil penalty of not more than five hundred dollars (\$500).)

(\_\_\_\_) I, as owner of the property, or my employees with wages as their sole compensation, will do (\_\_\_) all of or (\_\_\_) portions of the work, and the structure is not intended or offered for sale (Section 7044, Business and Professions Code: The Contractors' State License Law does not apply to an owner of property who, through employees' or personal effort, builds or improves the property, provided that the improvements are not intended or offered for sale. If, however, the building or improvement is sold within one year of completion, the Owner-Builder will have the burden of proving that it was not built or improved for the purpose of sale.)

(\_\_) I, as owner of the property, am exclusively contracting with licensed Contractors to construct the project (Section 7044, Business and Professions Code. The Contractor's State License Law does not apply to an owner of property who builds or improves thereon, and who contractors for the projects with a license Contractor pursuant to the Contractors' State License Law.).

(\_\_) I am exempt from licensure under the Contractors' State License Law for the following reason:

By my signature below I acknowledge that, except for my personal residence in which I must have resided for at least one year prior to completion of the improvements covered by this permit, I cannot legally sell a structure that I have built as an owner-builder if it has not been constructed in its entirety by licensed contractors. I understand that a copy of the applicable law, Section 7044 of the Business and Professions Code, is available upon request when this application is submitted or at the following Web site: http://www.leginfo.ca.gov/calaw.html.

Date:	 	 	 	

### COLUMN 2

### LICENSED CONTRACTOR'S DECLARATION

I hereby affirm under penalty of perjury that I am licensed under provisions of Chapter 9 (commencing with Section 7000) of Division 3 of the Business and Professions Code, and my license is in full force and offset

icense Class License No	
ate Contractor Signature	
WORKERS' COMPENSATION DECLARATION	

WARNING: FAILURE TO SECURE WORKER'S COMPENSATION COVERAGE IS UNLAWFUL AND SHALL SUBJECT AN EMPLOYER TO CRIMINAL PENALTIES AND CIVIL FINES UP TO CALL THE LINDRED THOUSAND DOLLARS (\$100,000), IN ADDITION

ONE HUNDRED THOUSAND DOLLARS (\$100,000), IN ADDITION TO THE COST OF COMPENSATION, DAMAGES ARE PROVIDED FOR IN SECTION 3706 OF THE LABOR CODE, INTEREST, AND

ATTORNEY'S FEES.

I hereby affirm under penalty of perjury one of the following declarations:

\_\_\_\_ I have and will maintain a certificate of consent to self-insure for workers' compensation, issued by the Director of Industrial Relations as provided for by Section 3700 of the Labor Code, for the performance of the work for which this permit is issued.

Policy No.	
------------	--

\_\_\_ I have and will maintain workers' compensation insurance, as required by Section 3700 of the Labor Code, for the performance of the work for which this permit is issued. My workers' compensation insurance carrier and policy number are:

Carrier	Policy Number	Expiration Date
Name of Agent		Phone Number

\_\_\_ I certify that, in the performance of the work for which this permit is issued, I shall not employ any person in any manner so as to become subject to the workers' compensation laws of California, and agree that, if I should become subject to the workers' compensation provisions of Section 3700 of the Labor Code, I shall forthwith comply with those provisions

Signature of Applicant	Date

	COLUMN 3	
OCALITY		
OB ADDRESS		

HAZARDOUS MATERIAL DECLARATIO
-------------------------------

Will the applicant or future building occupant handle a hazardou
material or a mixture containing a hazardous material equal to
greater than the amount specified on the hazardous materi
information guide?

_		_	
Will the intended	use of the	building by the	applicant or future
building coursest	require e n	armit for constru	otion or modification

building occupant require a permit for construction or modification from the South Coast Air Quality Management District (SCAQMD)? See permitting checklist for quidelines.

П

Yes □ No □

П

I have read the hazardous materials information guide and the SCAQMD permitting checklist. I understand my requirements under the Los Angeles County Code Title 2, Chapter 220 Sections 220.100 through 220.140 concerning hazardous material reporting and for obtaining a permit from the SCAQMD.

### ASBESTOS NOTIFICATION

П	Notification	letter sent to	SCAOMD	or FPA

☐ I declare that notification of asbestos removal is not applicable to addressed project.

# DECLARATION REGARDING CONSTRUCTION LENDING AGENCY

I hereby affirm under penalty of perjury that there is a Construction lending agency for the performance of the work for which this permit is issued (Section 3097, Civil Code)

Lender's Name	
Lender's Address	

By my signature below, I certify to each of the following:

I am the property owner or authorized to act on the property owner's behalf.

I have read this application and the information I have provided is correct.

I agree to comply with all applicable city and county ordinances and state laws relating to building construction.

I authorize representatives of this county to enter the aboveidentified property for inspection purposes.

Signature of Property Owner or Authorized Agent

Date

Signature of Property Owner of Authorized Agent